## TEAM MANAGERS'

POWERED BY

IRELLI



**FORNIA** 



WeatherTech Raceway





# SEANEDWARDS TEST

#### SAFETY EDUCATION TRAINING

## Mandatory for all driver before taking part in the event

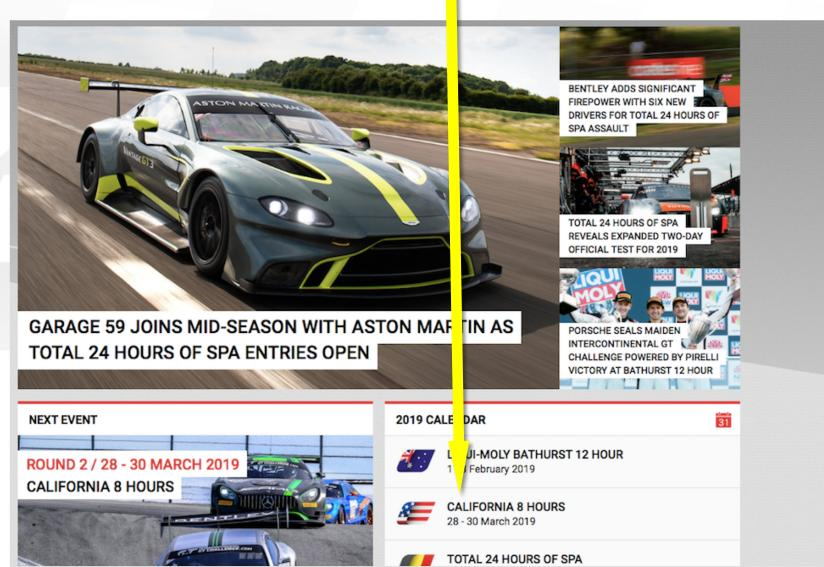
https://www.classmarker.com/online-test/start/?quiz=m6e59d4d15cc01a7

## VIRTUAL NOTICE BOARD





#### https://www.intercontinentalgichallenge.com



## VIRTUAL NOTICE BOARD Clic on NOTICEBOARD









CALIFORNIA 8 HOURS	3		()
		Track	WeatherTech Raceway Laguna Seca
		Country	United States of America
		Circuit Length	3.602
		Number of Corners	11
		Entry List	Race Tickets
		Official Website	🖸 🖓 Event Timetable 🕁
	un	Race Results	Noticeboard
GALLERY		LATEST VIDEO	

## OFFICIAL MAILING LIST



To receive all documents by Mail please send your address(es) to Murielle the secretary in charge of communications at

sporting@sro-motorsports.com



## RACE CONTROL RADIO





Frequency: 462.2250 MHz DPL Code 723.

## TEST 10 to 15 minutes before each session



Answer "ok" + car # on the team messaging

In case of issue contact SEAN Pit Lane manager

## MESSAGING App





## http://sro.vpn.minsh.com/launch.html

Summons

Requests Incident reports

Decisions...



Only EVERYBODY messages during the sessions.

CONTINENTALGTCHALLENGE.COM

In case of problem please contact abi@sro-motorsports.com or jacquie@sro-motorsports.com.

## NOISE LIMITATION

INTERCONTINENTAL





## No engine running before 06.00 and after 18.00



## Mandatory Pit gantry camera





ON - before each pit stop of each Q or race The images may NOT be examined by the teams during the sessions.

Within 10' of the end of Q and R the cards must be deposited

in your slot in the box in RD office

Once Parc-Fermé is open, any cards which are not under investigation will be available for collection PERFECT. We perfectly see the white line limit of the Working Zone and the limit of the Fast Lane. We see the mechanics working on both sides and we have a perfect view of the Fast Lane.



NOT GOOD Incorrect view no visibility on the white line LHS.











NOT GOOD, no visibility on the white line – no visibility either on the mechanics nor we on the Fast Lane. INTERCONTINENTAL



rowered by










## PIT LANE







rowered ov



### FAST LANE

### WORKING LANE

#### GARAGES

## PIT LANE 45° before Qualifying 1

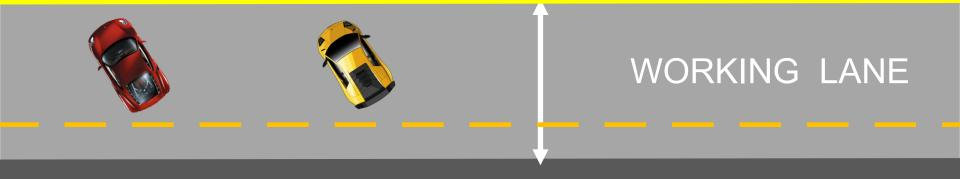




ROWERED OV



### FAST LANE





## DRIVERS IN PIT LANE





Must have one hand on the steering wheel at all times.

May unplug the radio or disconnect the drinks bottle and other such items,

Should keep watching the road while doing any of these things.

May loosen the belts - must remain in contact with the driver

Must be securely fastened before the car leaves the team's working area

The driver may adjust the belts leaving his pit.

## Art 44 – Minimum Pit Stop time





#### <u>GT3</u>

**Refuelling and changing > 1 tyre = Min 100 secs (1' 40")** from pit IN to pit OUT **Prohibited range** is from 50 Secs to 99.99 Secs **Fuel & changing < or 1 tyre**, minor repairs, **or changing 4 tyres with no fuel** = Max 50 secs.

#### <u>GT4</u>

**Refuelling - Min 120 seconds (2')** from pit IN to pit OUT **No fuel - changing < 2 tyres = Min 50 secs**. **No fuel - changing > 2 tyres = Min 85 secs (1'25'')** No fuel or tyre changes = no minimum pit stop time

The definitive times will be published by the Stewards in a Bulletin

1 second tolerance 3 times during the Event.

Cars are to leave when ready to race.

Respect the 50 Km/Hr. NO slowing or stopping

## PIT STOP ARMBANDS





Max 1 armband at any time (on the arm) Car controller: **1 White** – only visual checks. Mechanics: **3 Red** per entered car. Industry: **1 Yellow** 

Access to the working lane: 3 Orange



- Flame-resistant clothes
- Allotted area to each team
- No equipment in working before the car is stopped
- Car controller & driver allowed in working lane 1Lap before.
- Nobody in front of the car (standing behind the panels-use lollipops!
- Skates allowed to move cars cars in the working lane.

## JOKER TIRE







Formal request to RD or Stewards

Confirmed by Pirelli / chief Tech

Cannot be carried over



÷



#### CALIFORNIA 8 HOURS JOKER TYRE PERMISSION FORM (one form to be completed per tyre)

1.: TO BE COMPLETED BY THE COMPETITOR / TEAM	
Team Name	Car Number
Event	
Reference number of damaged tyre :	Signed

#### 2.: TO BE COMPLETED BY THE RACE DIRECTOR / STEWARD

WWW.INTERCONTINENTALGTCHALLENGE.COM

Signed by .....

#### 3.: TO BE COMPLETED BY THE TECHNICAL DELEGATE

I hereby confirm that I have examined the tyre referenced above and confirm that the team has

## FAST LANE OPEN





- Cars allowed to line up at Pit Exit
- Max 5' before session.
- Msg on the timing monitors and through the RD radio channel
- Not before the race
- Also valid in case of Red flag (stop in front of your pit garage)

## POLE SHOOT OUT





10 fastest cars in Q - 15 minutes Work on the cars after end of Qualifying PF All cars at 45° For nominated drivers only Stop and rejoin = all times cancelled until that moment or PF After Checkered flag = PF







End of paid and official session all car to PF for data download

Q Pole Shoutout and R all cars to PF held for Max 1 hr, 1 team Rep must present to receive instructions from chief Tech

PIRELLI tyre declaration in to Chief Tech by 09.30 AM on Thursday

## USE OF WET TIRES

INTERCONTINENTAL





During practice sessions and Q: permitted when the track is declared "WET"

During the races: Free



#### **INCIDENT REPORT**

<u>Event</u> :			5
<u>Team</u> :	<u>Car number</u> :		
<u>Driver</u> :			
Car(s) involved:			
Time of the incident:	<u>Lap</u> :	<u>Turn</u> :	
Description of the incident:			
<u>Plan of the incident</u> :			
Date / Time :	Signat	ture :	
Race director's comments:			
Sent to the stewards at:			

To be handed by the entrant to the race director and/or the sporting director at the latest 30 minutes after the checkered flag. This report is not an official protest but purely information for the race director. This report can only be used for requests involving your team cars

## WWW.INTERCONTINENTALGTCHALLENGE.COM

INTERCONTINENTAL

#### **REQUEST FORM**

<u>Date:</u>		GT CHALLENGE	IRE
Event:			
Team:			
Start number:			
<u>Entrant / Team Name</u> :	<u>Driver:</u>		
<u>Concerns :</u> Briefing Tests			
Practice Qualifying 1 - 2 Race 1 - 2			
<u>Request :</u>			
Date / Time :	Signature :		

This report can only be used for requests involving your team cars

WWW.INTERCONTINENTALGTCHALLENGE.COM

INTERCONTINENTAL



## DRIVERS' BRIEFING

POWERED BY





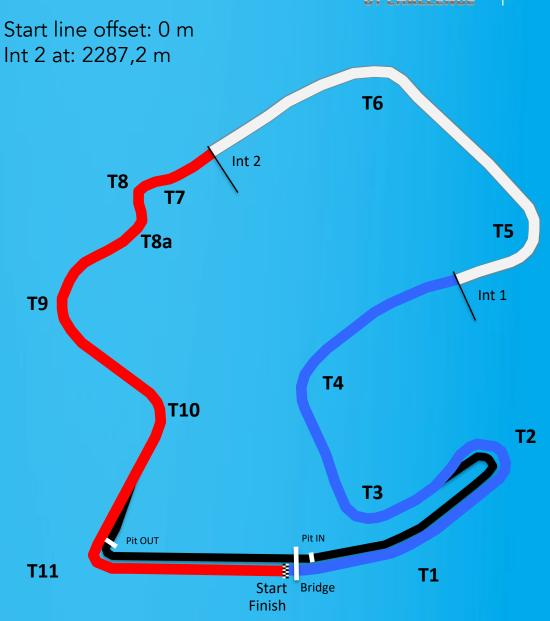
**ORNIA** 





#### Laguna Seca (USA)

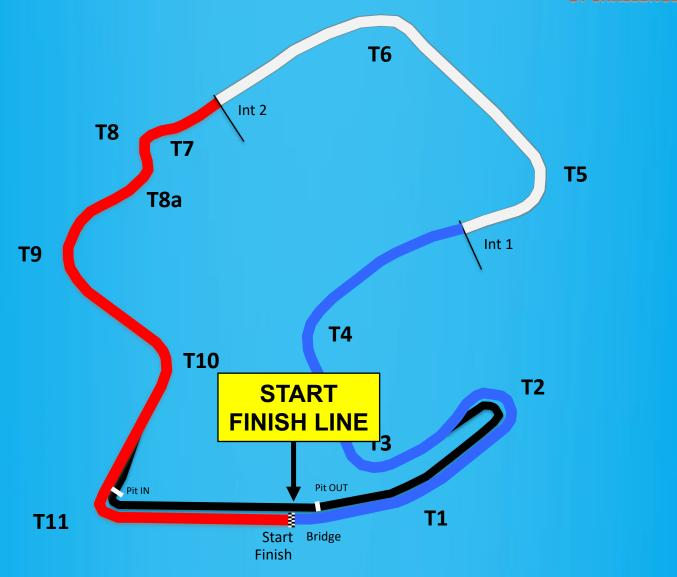
Circuit length:3601,7 m Int 1 at: 1376,1 m SC 1<sup>st</sup> Lap: T10 SC Race: Turn 3 SC lights OFF: Turn 8 Pole position: LEFT Start line up: After T8 Pit IN to Pit OUT: 391,7 m







IRELLI



## CTL & FINISH LINE

INTERCONTINENTAL



rowered ov









## PIT ENTRY

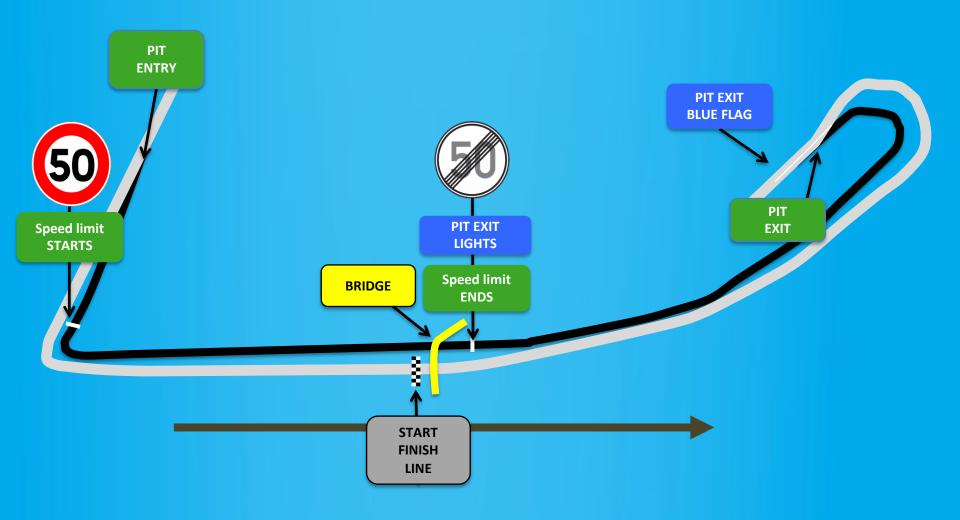




POWERED BY







## SPEED LIMIT STARTS

INTERCONTINENTAL








## SPEED LIMIT ENDS

INTERCONTINENTAL



rowered sv





## PIT EXIT





rowered by





## STARTING PROCEDURE





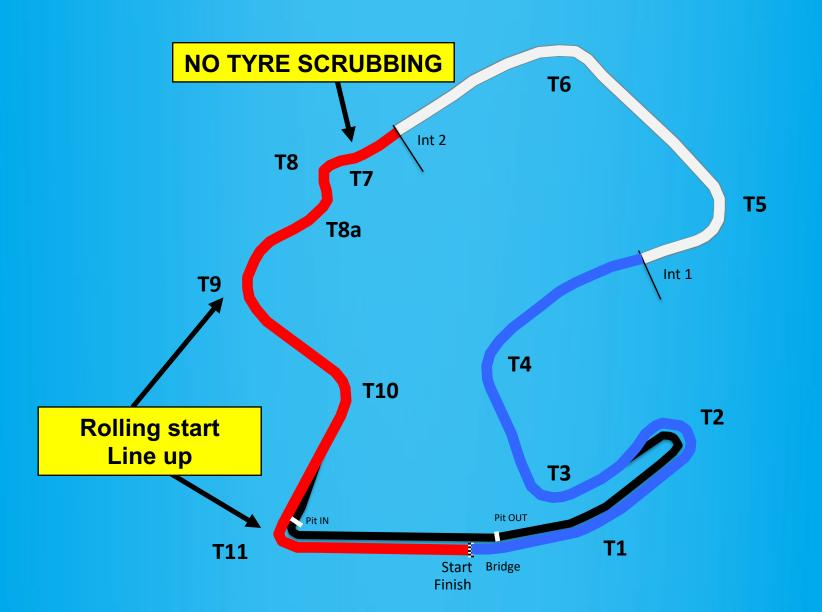
Cars in pré-grid Pit lane OPEN Cars in grid formation Pré race ceremony 5 minutes wheels fitted 3 minutes wheels on the ground – Clear the grid 1 minute START YOUR ENGINE

Green flag – two formation laps

CHAILENCE

# START 2 FORMATION LAPS





### No Start before

INTERCONTINENTAL



rowered ov







START 2 FORMATION LAPS











### NEW FORMATION LAP NO FLAG

Info on the team radio Yellow flag @ all MP Pole man - tempo

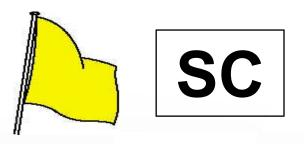


# Full Course Yellow





- Slow down fairly
- Leader SC Speed (Radio 80 Km/Hr)
- NO waving
- All car to group in single file
- Will be followed by SC procedure



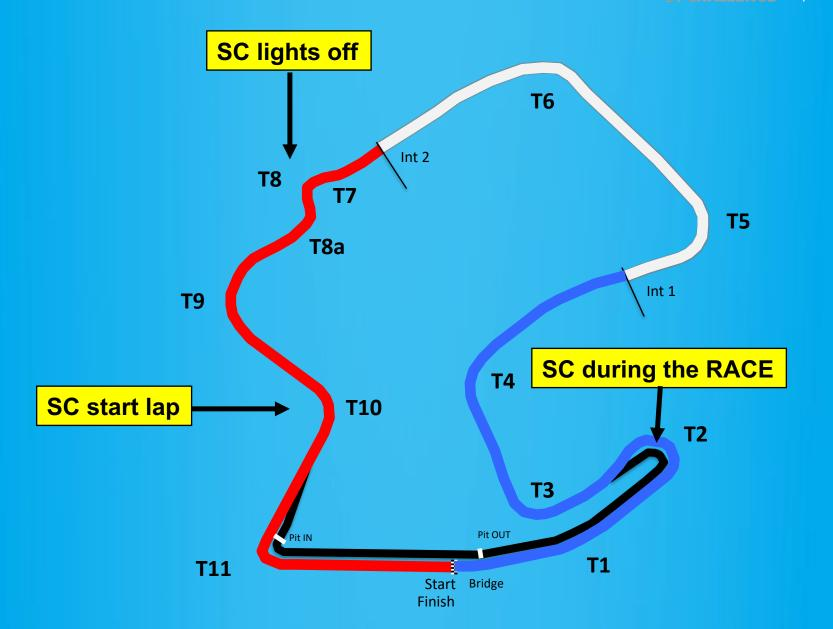




- SC Speed at the beginning of the procedure 80 Km/Hr
- Form up in ONE line, no more than 5 car lengths apart,
- No overtaking,
- When the SC has returned to the pits
- Green flag will be shown at the line
- Restart when cars pass the line.







Pit exit lights during SC





Pit exit remain **OPEN** When the SC will pass the START LINE, the pit exit will be **CLOSED** 30 seconds after the last car in the group behind SC passes the finish line, the pit exit will be **OPEN** again.



PROCEDURF





Slow down – NO overtaking - enter the pit lane Free practices: - The clock will NOT stop Qualifying: - The clock will stop During the race: The clock will NOT stop

- Cars stops in the fast lane under P-F condition.
  (cleaning windows/lights, visual checking\_tires/pressure/t°)
- Order: based on when the LC crossed the line on the lap preceding the red flag
- From the 5' signal car will be lined up in the pit lane
- Restart behind SC

## TRACK LIMITS

INTERCONTINENTAL











#### STOP & GO – TIME PENALTY

# In your pit box Controled by the team



